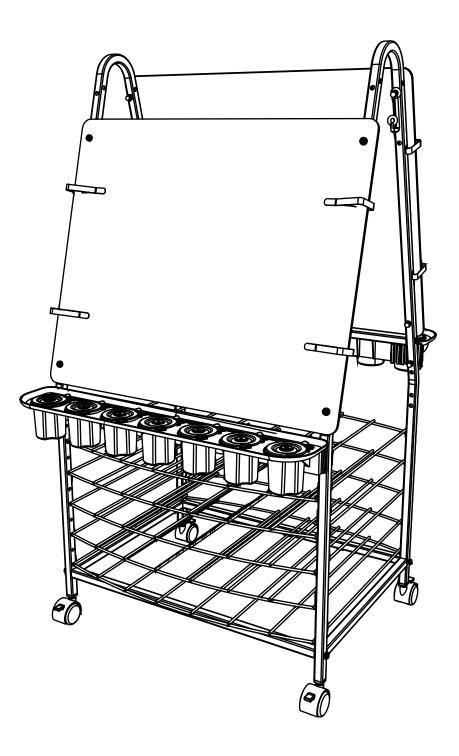
Copernicus educational products

Assembly Guide

Check out our other products online at **www.copernicused.com** For assistance, please contact us by telephone at **1-800-267-8494** or email at **info@copernicused.com**. Have your packing slip ready for reference.





Customer Service & Warranty Information

Dear Educator,

Thank you for purchasing the Double Sided Art Easel Base Model. We hope it meets your expectations and you and your students enjoy using it at your school.

Every day we see and hear stories of teachers going above and beyond to help students thrive. Thank you so much for all you do – you are awesome, and you make a difference.

Thank you for inspiring us.

If you have any questions, concerns or ideas on how we can improve please let us know by contacting our Customer Solutions Ninjas at 1-800-267-8494 or **info@copernicused.com**.

Happy teaching,

Kaylyn Belcourt, President kaylyn@copernicused.com

Belient

We do not inherit the earth from our ancestors, we borrow it from our children.

- NATIVE AMERICAN PROVERB

true learning.

- LEO BUSCAGLIA

Change is the end result of all

what is engraved in stone monuments, but what is woven into the lives of others.

What you leave behind is not

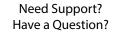
- PERICLES

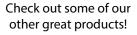
Education is the most powerful weapon which you can use to change the world.

- NELSON MANDELA

For missing parts and other issues regarding your product:

Please contact Customer Service, where we will be happy to help. Telephone: 1-800-267-8494, Monday - Friday 8:00am - 4:30 pm EST Email: info@copernicused.com







Email Customer Service

www.copernicused.com



Register your Product

Registering your warranty ensures we have all the information we need to make any future warranty claims quick and easy. Please visit **www.copernicused.com/warranty** and complete the form within 10 business days from product assembly. By registering your product, you will be entered into a draw to win Copernicus product.

Make a Warranty Claim

We offer a Lifetime Warranty on almost everything we make. Please call **1-800-267-8494** or email **info@copernicused.com** to start your warranty claim. Proof of purchase will be required upon warranty claim (i.e. copy of invoice).

Replace your Whiteboard

Have a well-used whiteboard that needs replacing? Our whiteboards carry a five-year warranty and replacement parts program after the warranty period. Please call **1-800-267-8494** or email **info@copernicused.com** to get a new whiteboard for your Copernicus product!

Tips for Assembly

Before You Begin:

- Lay out and identify all of the included parts.
- The hardware has been packed according to step
- Read the assembly guide over once to familiarize yourself with them.

As You Assemble the Unit:

- Follow the steps in sequence.
- Before beginning each step, find the part(s) that you need for that step.
 The title of each step states what you will be doing. Review the text and
- The title of each step states what you will be doing. Review the text and the pictures as you build the unit.

Watch for These Helpful Symbols:



For safety, please have someone help you when working on steps displaying this symbol.



The symbol denotes a step needing extra attention to ensure it is done correctly.

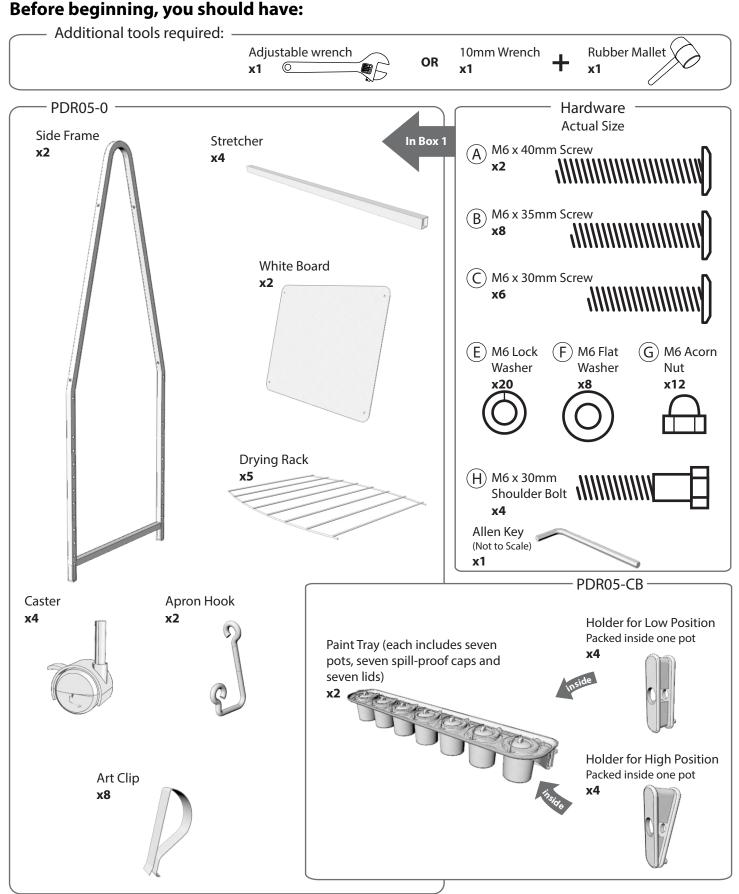


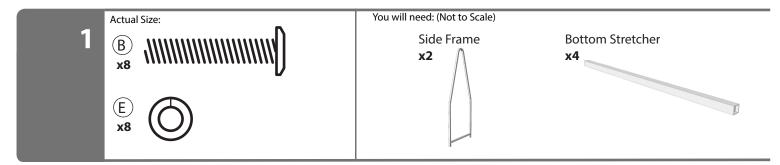
Important Information! Warning!

Please read the warnings below for important safety information regarding your product. Failure to read these warnings or to follow the instructions below could result in personal injury or damage to your product that could void your warranty.

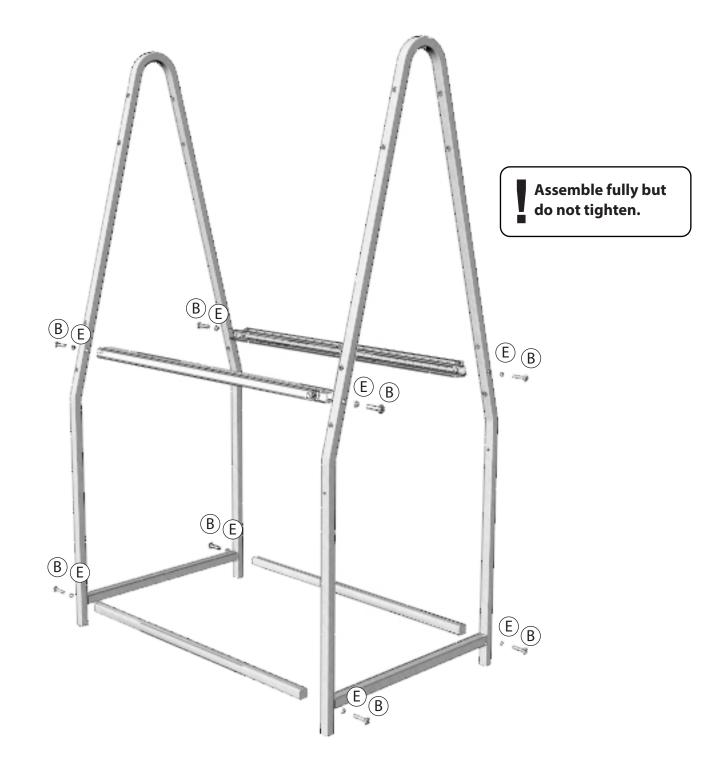
Ś	Small Parts	In its unassembled state, this product contains parts that can be hazardous to small children. This product should be assembled by an adult.
ţ	Adult Supervision	This product is to be used under the supervision of an adult.
X	No Maintenance	This product does NOT require maintenance. Repairs should only be performed by authorized personnel. Please contact customer service if repairs are required.
	Climb Hazard	Do not climb on, hang from or suspend objects from any components of your product unless otherwise specified.
	Indoor Use Only	This product is intended for indoor comercial use only. To reduce the risk of fire or electric shock, do not expose this product to rain or moisture. The internal components are not sealed from the environment.

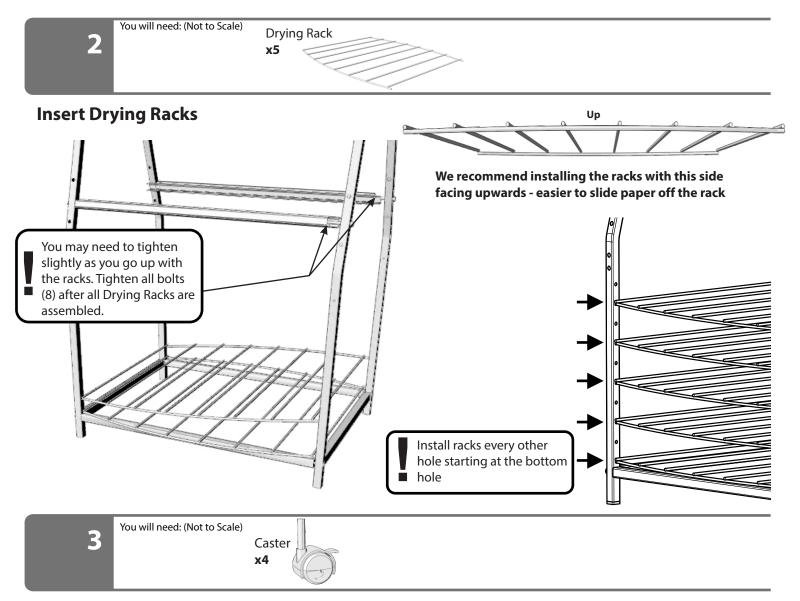
Parts



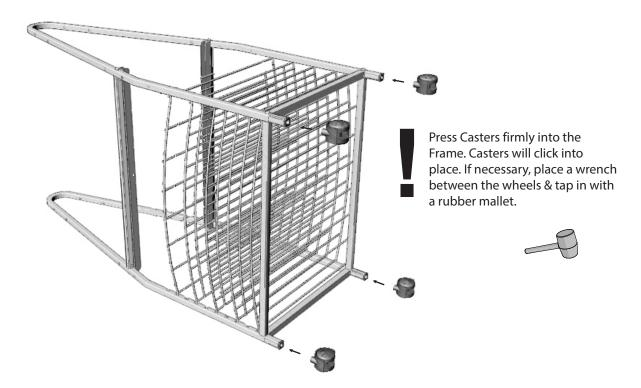


Attach Stretchers to Side Frames

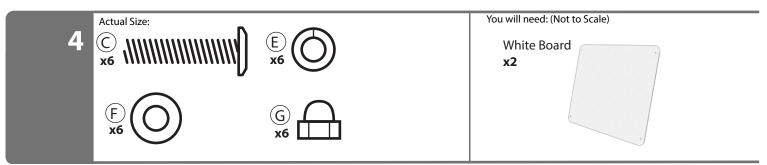




Install Casters



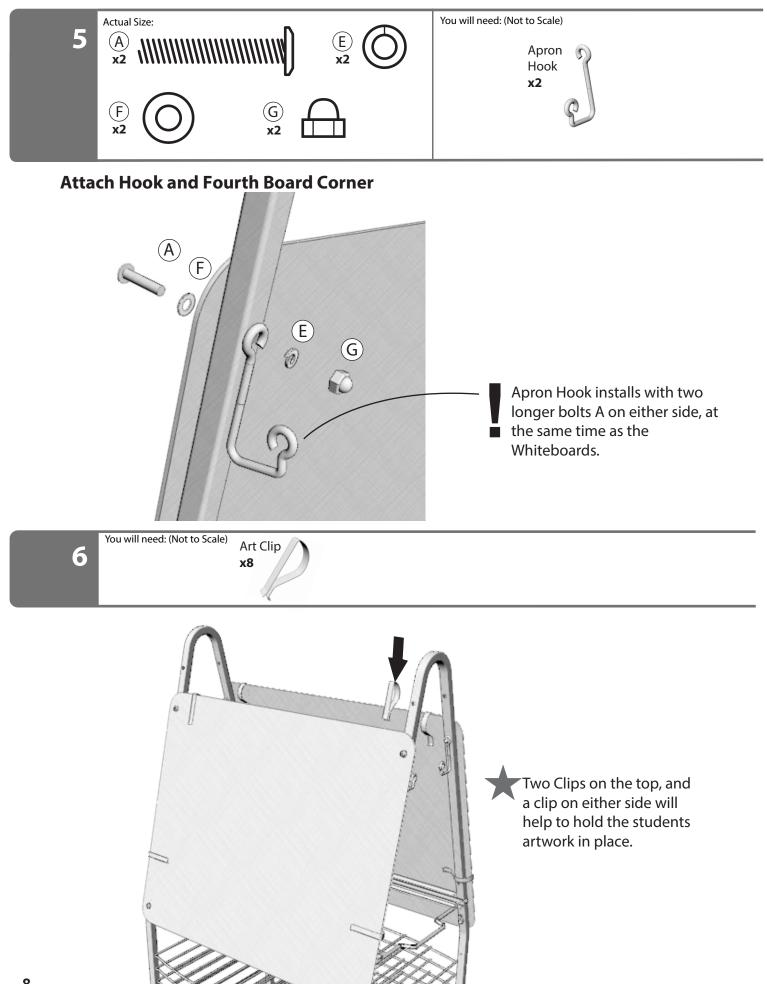
PDR05 - Version A - Released November 21, 2022 - Copernicus Educational Products Inc.



Attach White Board on front and back

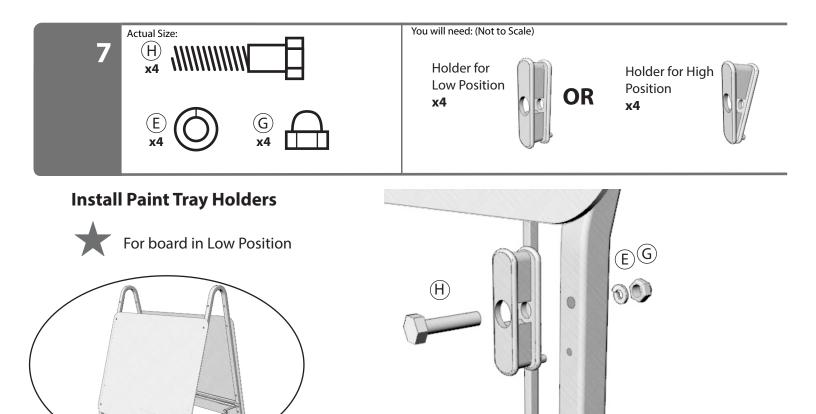
Choose the low or high position for each White Board to suit your needs

Board in High Position Board in Low Position OR Use top holes for High position Attach 1 top corner and **2** bottom corners (board shown in lowest position). Repeat on other side. \bigcirc F ĒG 0 9 🕡 i = 0-0



PDR05 - Version A - Released November 21, 2022 - Copernicus Educational Products Inc.

Ø.



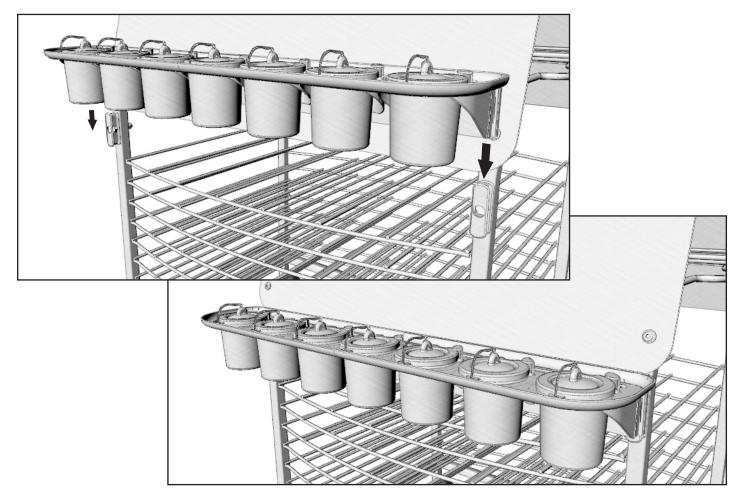
OR



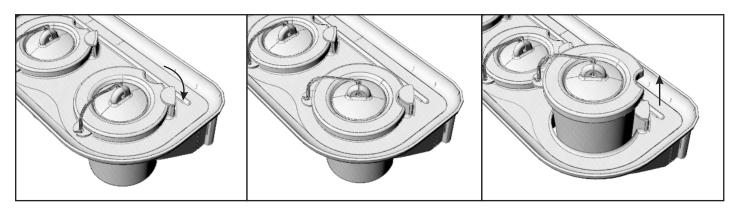




Slide Paint Tray on Holders



How to remove Pots from Paint Tray





Final Assembly Checks

Check entire assembly for loose parts; bolts, screws and nuts

